

OceanStor Dorado 8000/18000 V6 High-End All-Flash Storage Systems

#### Leading Performance with Innovative Hardware

40,000,000 IOPS E2E NVMe for 0.05 ms of ultra-low latency FlashLink® intelligent algorithms SCM intelligent cache acceleration for 60% lower latency Scale-out file system OceanFS with 30% higher performance

#### Always-On Applications with 5-Layer Reliability

Component reliability: Wear leveling and antiwear leveling

Architecture and product reliability: 0 data loss in the event of single, dual, and multiple failures (7/8 controllers, 3/4 controllers, or disk enclosures), as well as three disk failures

Solution and cloud reliability: The industry's only active-active solution for SAN and NAS, SOCC solution, geo-redundant 3DC/4DC solution, and gateway-free cloud backup

#### Efficient O&M with Intelligent Edge-Cloud Synergy

3-layer intelligent management:

- 365-day capacity trend prediction
- 60-day performance bottleneck prediction
- 14-day disk fault prediction
- Solutions immediately provided for 93% of problems

Flash Ever: No data migration over 10 years for hardware systems Huawei OceanStor Dorado 8000/18000 V6 high-end all-flash storage systems set new benchmarks of storage performance and reliability for critical business of enterprises, providing excellent data service experience. The storage systems leverage innovative hardware platform, FlashLink® intelligent algorithms, and fullseries end-to-end (E2E) NVMe architecture, to deliver the latency as low as 0.05 ms and the IOPS of 40,000,000. Their full-mesh SmartMatrix architecture ensures always-on services. Intelligent and elastic architecture supports online hardware update for 10 years without any migration.

Excelling in scenarios such as databases and virtualization, OceanStor Dorado 8000/18000 V6 high-end all-flash storage systems are best suited to the carrier, finance, government, manufacturing, and other fields.

### **Product Features**

#### **Ever-Fast Performance with Innovative Hardware**

#### Innovative hardware platform:

Huawei storage uses an innovative hardware platform for E2E data acceleration, delivering the IOPS of 40,000,000.

- ✓ The intelligent multi-protocol interface module hosts the protocol parsing previously performed by the general-purpose CPU, expediting the front-end access performance by 20%.
- ✓ The computing platform offers industry-leading performance with 25% higher computing power than the industry average.
- ✓ The intelligent accelerator module analyzes and understands I/O rules of multiple application models based on machine learning frameworks to implement intelligent prefetching of memory space. This improves the read cache hit ratio by 50%.
- ✓ SmartCache + SCM intelligent multi-tier caching identifies whether the data is hot and uses different media to store it, reducing the latency by 60% in OLTP (100% reads) scenarios.



## **FlashLink**<sup>®</sup>



- ✓ The intelligent SSD hosts the core Flash Translation Layer (FTL) algorithm, accelerating data access in SSDs and reducing the write latency by half.
- ✓ The intelligent hardware has a built-in Huawei storage fault library that accelerates component fault location and diagnosis, and shortens the fault recovery time from 2 hours to just 10 minutes.

#### Intelligent algorithms:

Most flash vendors lack E2E innate capabilities to ensure full performance from their SSDs. OceanStor Dorado 8000/18000 V6 all-flash storage systems run industry-leading FlashLink<sup>®</sup> intelligent algorithms based on self-developed controllers, disk enclosures, and operating systems.

- Many-core balancing algorithm: Taps into the many-core computing power of a controller to maximize the data processing capability.
- ✓ Service splitting algorithm: Offloads reconstruction services from the controller enclosure to the smart SSD enclosure to ease the load pressure of the controller enclosure for more efficient I/O processing.
- Cache acceleration algorithm: Accelerates batch processing with the intelligent module to bring intelligence to storage systems during application operations.

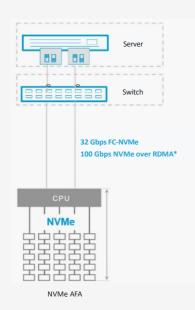
The data layout between SSDs and controllers is coordinated synchronously.

- ✓ Large-block sequential write algorithm: Aggregates multiple discrete data blocks into a unified big data block for disk flushing, reducing write amplification and ensuring stable performance.
- ✓ Independent metadata partitioning algorithm: Effectively controls the performance compromise caused by garbage collection for stable performance.
- ✓ I/O priority adjustment algorithm: Ensures that read and write I/Os are always prioritized, shortening the access latency.

FlashLink<sup>®</sup> intelligent algorithms give full play to all flash memory and help Huawei OceanStor Dorado achieve unparalleled performance for a smoother service experience.

#### E2E NVMe architecture for full series:

All-flash storage has been widely adopted by enterprises to upgrade existing IT systems, but always-on service models continue to push IT system performance boundaries to a new level. Conventional SAS-based all-flash storage cannot break the bottleneck of 0.5 ms latency. NVMe all-flash storage, on the other hand, is a future-proof architecture that implements direct communication between the CPU and SSDs, shortening the transmission path. In addition, the quantity of concurrency is increased by 65,536 times, and the protocol interaction is reduced from four times to two, which doubles the write request processing. Huawei is a pioneer in adopting E2E NVMe architecture across the entire series. OceanStor Dorado all-flash systems use the industry-leading 32 Gb FC-NVMe/100 Gb RoCE protocols at the front end and adopt Huawei-developed link-layer protocols to implement failover within seconds





and plug-and-play, thus improving the reliability and O&M. The storage systems also use a 100 Gb RDMA protocol at the back end for E2E data acceleration. This enables latency as low as 0.05 ms and 10x faster transmission than SAS all-flash storage.

#### Globally shared scale-out file system OceanFS:

OceanStor Dorado 8000/18000 V6 high-end all-flash storage systems support the NAS function and use the globally shared scale-out file systems to ensure ever-fast NAS performance. To make full use of computing power, the many-core processors in a controller process services concurrently. In addition, intelligent data prefetching and layout further shorten the access latency, achieving over 30% higher NAS performance than the industry's previous benchmark.

OceanFS supports the NAS migration function, without the need of servers. It provides minute-level downtime and GB-level migration services, shortening NAS migration time and improving migration experience. File data can be tiered to OceanStor V3/V5 NAS storage and OceanStor Pacific object storage, reducing the TCO throughout the data lifecycle.

#### Linear increase of performance and capacity:

Unpredictable business growth requires storage to provide simple linear increases in performance as more capacity is added, to keep up with ever-changing business needs. OceanStor Dorado 8000/18000 V6 all-flash storage systems support the scale-out up to 32 controllers, and IOPS increases up to 40,000,000 linearly as the quantity of controller enclosures increases, matching the performance needs of the future business development.

#### **Always-On Applications with 5-Layer Reliability**

Industries like finance, manufacturing, and carriers are upgrading to intelligent service systems to meet sustainable development goals. This will likely lead to diverse services and data types that require better IT architecture. OceanStor Dorado 8000/18000 V6 high-end all-flash storage systems are an ideal choice for customers who need robust IT systems that consolidate multiple types of services for stable, always-on services. They ensure E2E reliability at all levels, from component, architecture, product, solution, all the way to cloud, supporting data consolidation scenarios with 99.99999% availability.

# 

SSD

## Benchmark-Setting 5-Layer Reliability

#### Component – SSDs:

Reliability has always been a top concern in the development of SSDs, and Huawei SSDs are a prime example of this. Leveraging global wear-leveling technology, Huawei SSDs can balance their loads for a longer lifespan of each SSD. In addition, Huawei's patented anti-wear leveling technology prevents simultaneous multi-SSD failures and improves the reliability of the entire system.





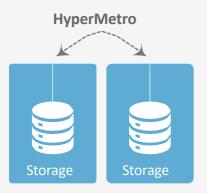


#### Architecture – fully interconnected design:

Huawei OceanStor Dorado 8000/18000 V6 all-flash storage systems use full-mesh design at front and back-ends and intelligent multi-protocol interface modules to build the SmartMatrix architecture with ultra-high reliability. High-speed interconnection of multiple controllers is supported via the 100 Gbps RDMA protocol. The unique full-mesh design tolerates failures for 3 out of 4 and even 7 out of 8 controllers and failure for 1 out of 2 controller enclosures to ensure zero service interruption, setting a new benchmark for storage reliability. The front-end interface modules connect to 4 controllers simultaneously. If a controller fails, services can be switched to an operational controller in seconds, without any host link interruption or any impact on upper-layer services. Application servers can access LUNs through any controller, instead of just a single controller. Multiple controllers share workload pressure using the load balancing algorithm. If a controller fails, other controllers take over services smoothly without any service interruption.

#### Product - enhanced hardware and software:

Product design is a systematic process. Before a stable storage system is commercially released, it must ensure that it meets the demands from both software and hardware, and can faultlessly host key enterprise applications. The OceanStor Dorado 8000/18000 V6 all-flash storage systems are equipped with hardware that adopts a fully redundant architecture and supports dual-port NVMe and hot swap, preventing single points of failure. The innovative 9.5 mm palm-sized SSDs and biplanar orthogonal backplane design provide 44% higher capacity density and 25% improved heat dissipation capability, and ensure stable operations of 2U 36-slot SSD enclosures. The smart SSD enclosure is the first ever to feature built-in intelligent hardware that offloads reconstruction from the controller to the smart SSD enclosure. Backed up by RAID-TP technology, the smart SSD enclosure can tolerate simultaneous failures of three SSDs and reconstruct 1 TB of data within 15 minutes. In addition, the storage systems offer comprehensive enterprise-grade features, such as 3-second periodic snapshots, which set a new standard for storage product reliability.



#### Solution – gateway-free active-active solution:

Flash storage is designed for enterprise applications that require zero data loss or zero application interruption. OceanStor Dorado 8000/18000 V6 all-flash storage systems use a gateway-free A-A solution for SAN and NAS to prevent node failures, simplify deployment, and improve system reliability. In addition, the A-A solution implements A-A mirroring for load balancing and cross-site takeover without service interruption, ensuring that core applications are not affected by system breakdown. The all-flash systems provide the industry's only A-A solution for NAS, ensuring efficient, reliable NAS performance. They also offer the industry's first all-IP A-A solution for SAN, which uses long-distance RoCE transmission to improve performance by 50% compared with traditional IP solutions. The industry's only Storage + Optical Connection Coordination (SOCC) solution ensures efficient mitigation of A-A/replication link sub-health issues and completes link switchover within 2 seconds. In addition, OceanStor Dorado 8000/18000 V6 all-flash storage systems can be smoothly upgraded to the geo-redundant 3DC/4DC solution for high-level data protection.



The systems provide a professional container disaster recovery (CDR) plug-in to support crosssite A-A DR, cross-container cluster active-passive DR, and cross-storage integrated backup and recovery for container applications in a single cluster.

#### Cloud-level reliability – gateway-free migration to the cloud:

With the rise of public clouds, more backup services use public cloud object

storage as their backup storage for higher cost-effectiveness and more reliable **c**loud storage services like Object Storage Service (OBS) and AWS S3, providing incremental backup, full-copy recovery, and file-level fine-grained recovery to deliver cloud-level reliability.

#### Efficient O&M with Intelligent Edge-Cloud Synergy

#### Intelligence throughout service lifecycle:

Intelligent management covers resource planning, provisioning, system tuning, risk prediction, and fault location, enables 60-day and 14-day predictions of performance bottlenecks and disk faults respectively, and provides immediate solutions for 93% of problems detected.

#### On- and off-cloud synergy:

OceanStor Dorado 8000/18000 V6 high-end all-flash storage systems combine generalpurpose cloud intelligence with customized edge intelligence over a built-in intelligent hardware platform, providing incremental training and deep learning for a personalized customer experience. The DME IQ Intelligent Cloud O&M Platform collects statistics of more than 190,000 devices on the live network in real time and extracts common rules to enhance basic O&M capabilities.

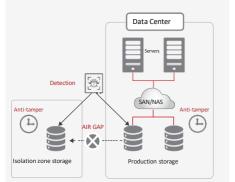
#### Extreme convergence:

OceanStor Dorado 8000/18000 V6 high-end all-flash storage systems provide multiple functions to meet diversified service requirements, improve storage resource utilization, and effectively reduce the TCO. The storage systems provide both SAN and NAS services and support parallel access, ensuring the optimal path for dual-service access. The NAS and S3 convergence supports file and object interworking in a single instance and provides smooth evolution from file to object services. The convergence of cross-generation devices allows data to flow freely, simplifying O&M and reducing IT purchasing costs.

#### Comprehensive ransomware protection:

Ransomware is a major threat to cyber resilience. Huawei OceanStor Dorado all-flash storage systems take ransomware protection to a whole new level, with six layers of ransomware interception, secure snapshot, and isolation zone-based recovery. These storage systems incorporate Huawei-exclusive detection and analysis engines to support ransomware file interception (pre-event), real-time ransomware detection (in-event), and intelligent detection (post-event). With a ransomware detection rate of 99.99%, detection capabilities have been enhanced from post-remediation to pre-event prevention. The storage systems also provide recovery in seconds with secure snapshots, mitigating the impact of ransomware attacks.











#### Flash Ever:

The intelligent flexible architecture implements component-based upgrades without the need for data migration within 10 years. Users can enjoy latest-generation software and hardware capabilities without investing again in the related storage software features.



## **Technical Specifications**

Hardware Specifications     32     33       Maximum Number of Controllers     322     33       System Cache     532 GB 33 TB     532 GB 32 TB       System Cache     532 GB 33 TB     532 GB 32 TB       System Cache     74 kmpnerg820     41 kmpnerg820       Supported Strange Protocols     FC, 555, FC MVMe, WVMe over Rott, MS, CES, NDMP, SS*, MS over RDMA       Trinst-tid Port Types     87 AG2/32 AG dos TC/TC-44VMe, 10/23 /40/100 GDc. 25 /// CB NVMA over RDCD/MS over RDMA       Maximum Number of Tools-Systep 200     64 AG AG     64 AG       Maximum Number of Tools-Systep 200     64 AG AG     64 AG       Maximum Number of Tools-Systep 200     12 TB/J, 84 TB/7, 64 TB/JS, 26 TB J/3A, 27 TB path-wixed NVMe SSD, 940 GB/J, 82 TB/J, 84 TB/7, 64 TB SSD       SSD     12 TB/J, 84 TB/7, 64 TB/JS, 26 TB J/3A, 27 TB path-wixed NVMe SSD, 940 GB/J, 82 TB/J, 84 TB/7, 64 TB SSD       SSD     12 TB/J, 84 TB/7, 64 TB/JS, 26 TB J/3A, 27 TB path-wixed NVMe SSD, 940 GB/J, 82 TB/J, 84 TB/7, 64 TB/JS, 55 TB       SSD     12 TB/J, 84 TB/7, 64 TB/JS, 26 TB/JA, 27 TB path-wixed NVMe SSD, 940 GB/J, 82 TB/JS, 85 TB/TB/S, 55 TB/TB	Model	OceanStor Dorado 8000 V6	OceanStor Dorado 18000 V6	
A     A       System Cache     6.13 C.6.3 2.13       System Cache     6.13 C.6.3 2.13       System Cache     9.13 C.6.3 2.13       Seported Storage Protocols     6.75 (S.S.S, KN.V.Me, NVMe over Ro.C., KS. C.F.S. NOM, S.Y. MS Sever ROM       Seported Storage Protocols     8.75 (S.S.S, KN.V.Me, NVMe over Ro.C., KS. C.F.S. NOM, S.Y. MS Sever ROM       Back-Edd Port Types     8.75 (S.S.S.K.M.S. V.Me over Ro.C., MS Sever ROM       Matimum Number of Porte-Edd     6.75 (S.S.G. V.M.S. V.Me over Ro.C., MS Sever ROM       Matimum Number of Porte-Edd     6.400     6.000       State Cachelle Encouse     1.21 (T.S.S. ALT B/T. B.T.) State Ty J.B. State Ty	Hardware Specifications			
Control     Control       Processors / Controller     2 * kunpergi20     4 * kunpergi20       Supported Storage Protocol     SUSSIDER Storage Protocol     SUSSIDER Storage Protocol       Proceful op vit Types     SUSSIDER Storage Protocol     SUSSIDER Storage Protocol       Back-full for types     SUSSIDER Storage Protocol     SUSSIDER Storage Protocol       Maximum Number of Hot-Swappabe 100     SUSSIDER Storage Protocol     Susside Protocol       Maximum Number of SSD     Susside Protocol     Susside Protocol       Susside protocol Protocol     Protocol Protocol     Susside Protocol Protocol       Susside Protocol Protoc	Maximum Number of Controllers	32	32	
Supported Storage Protocols     PC_USCJ, FC_HVMe, NVMe over RDS, DFS, DDR, DSS, TMS, DMR, S3T, MES Over RDMA       Front-End Port Types     8/16/32/64 GBp TC/FC+NVMe, 10/25/40/100 GBE ZMS, DDB FMVMe over RDCZ/MFS Over RDMA       Back-End Port Types     SAG3.0/LDD GB FDMVMe       Maximum Number of Live Suspapable VD Modules per Controller Enclosure Ports per Controller Enclosure SGDA     6.400       Maximum Number of SDS     G.600     6.400       SGDA     1.92 TB/3.84 TB/7.68 TB/15.36 TB/30.27 TB palm-sized MVMc S50, 600 GB/1.92 TB/3.84 TB/7.68 TB/45.55 CD     5.600 GB/1.92 TB/3.84 TB/7.68 TB/15.36 TB/30.27 TB palm-sized MVMc S50, 600 GB/1.92 TB/3.84 TB/7.68 TB/45.56 TB/30.27 TB palm-sized MVMc S50, 600 GB/1.92 TB/3.84 TB/7.68 TB/45.56 TB/30.27 TB palm-sized MVMc S50, 600 GB/1.92 TB/3.84 TB/7.68 TB/45.56 TB/30.27 TB palm-sized MVMc S50, 600 GB/1.92 TB/3.84 TB/7.68 TB/45.56 TB/30.27 TB palm-sized MVMc S50, 600 GB/1.92 TB/3.84 TB/7.68 TB/45.56 TB/30.27 TB palm-sized MVMc S50, 600 GB/1.92 TB/3.84 TB/7.68 TB/45.56 TB/30.27 TB palm-sized MVMc S50, 600 GB/1.92 TB/3.84 TB/7.68 TB/45.56 TB/30.27 TB palm-sized MVMc S50, 500 GB/1.92 TB/3.84 TB/7.68 TB/45.57 TB/30.72 TB palm-sized MVMc S50, 500 GB/1.92 TB/3.84 TB/7.68 TB/45.57 TB/30.72 TB palm-sized MVMc S50, 500 GB/1.92 TB/3.84 TB/7.68 TB/45.57 TB/30.72 TB palm-sized MVMc S50, 500 GB/1.92 TB/3.84 TB/7.68 TB/45.57 TB/30.72 TB palm-sized MVMc S50, 500 GB/1.92 TB/3.84 TB/7.68 TB/45.57 TB/30.72 TB/30.72 TB/3.94 TB/7.55 TB/30.72 TB/3.94 TB/35.55 TB/30.72 TB	System Cache	512 GB-32 TB	512 GB-32 TB	
From:End Put Types   8/16/32/64 Gbps FC/FC-WWAE, 10/25/40/100 Gbt, X2/100 Gbps WMA over ADCT/WS over RDMA     Recent End Port Types   8/16/32/64 Gbps FC/FC-WWAE, 10/25/40/100 Gbt, X2/100 Gbps WMA over ADCT/WS over RDMA     Maximum Number of Hots Swappable (V)   3/16/32/64 Gbps FC/FC-WWAE, 10/25/40/100 Gbt, X2/100 Gbps WMA over ADCT/WS over RDMA     Maximum Number of Fight Gbt   6/00   6/00     Maximum Number of Fight Gbt   6/00   6/00     SDS   5/05 Supported   5/05 Supported   5/05 Supported   5/05 Supported     Solfware Specifications   8/10 / SATD 5, AND 6, RAD D*, AND 6, RAD D*, and RAD-TP (tolerating simultaneous failures of 3 SDS)   Supported     Supported RND Levels   SmartDedupe, smart/Witzmaitedin, SmartGbag/supportedin, SmartCale/e, SmartChule/s SmartCale/e, SmartCale/e, SmartChule/smart Smart Specification.   Smart Cale/e, SmartChule/sheart SmartCale/e, SmartChule/sheart SmartCale/e, SmartChule/sheart Smart Specification.   Smart Smart Specification.     Power Supply   Controller endosure/SSSS endosure: BO TW ADCT/DS, Smart AdV MM SSS Pmort SSSS endosure: BO TW AdV SSS endosure: BO TW AdV SSS Pmort SSS Pmort SSS Pmort SSSS Pmort SSS P	Processors / Controller	2 * kunpeng920	4 * kunpeng920	
Back-End Point Types     Instrument Control       Maximum Number of Link Swappable (V) Modules per Control of Findswappable (V) Points per Control of Findswappable (V) Points per Control of Findswappable (V) Status end Number of Status     5400       Maximum Number of Status     5400     5400       Maximum Number of Status     5400     5400       Status Supported     5400     5400       Status Supported     1.92 T8/3.84 T8/7.05 T8 J3/0.72 TB palm sited NVMe SSD. 500 G8/1.92 T8/3.84 T8/7.06 T8 SAS SSD       Status Supported RAID Lovels     RAID 5, RAID 5, RAID 6, RAID 10 <sup>+</sup> , and RAID -TP (toler=1m simultaneous failures of 3 SSD.)       Number of LINK     SmartDedapp, SmartVitualization, SmartChippersolin, SmartGhip, SmartDedapp, SmartVitualization, SmartChippersolin, SmartGhip, SmartDedapp, SmartVitualization, SmartChippersoline, TypertedDetapp, SmartVitualization, TypertedDetapp, SmartVitualization, TypertedDetapp, SmartVitualization, SmartChippersoline, TypertedDetapp, SmartVitualization, TypertedDetapp, SmartVitualization, Smart Chippersoline, TypertedDetapp, TypertedDetapp, Smart Number SD, Dodosuite, SD, Time X47 mm x850 mm       Power Supply     Controller enclosure; SD, Time X47 mm x820 mm Smart XMM2 SSD enclosure: 80, Time x447 mm x420 mm x400 mm Smart XMM2 SSD e	Supported Storage Protocols	FC, ISCSI, FC-NVMe, NVMe over RoCE, NFS, CIFS, NDMP, S3*, NFS over RDMA		
Maximum Number of Hosser     Controller Enclosure       Maximum Number of Foot-End Prots per Controller Enclosure     5600       Maximum Number of SOS     6400       Maximum Number of SOS     202 Hy/L SA HZ/7.65 HZ/J/L SA TG/20.72 TB palm-sited WVMet SU- SOS       SOS     1.22 HZ/L SA HZ/7.65 HZ/J/L SA TG/20.72 TB palm-sited WVMet SU- SOS GK/L Supported       SOS     1.22 HZ/L SA HZ/7.65 HZ/J/L SA TG/20.72 TB palm-sited WVMet SU- SOS GK/L SUPPORTED       SOS Supported FAID LoveS     Som Supported FAID LoveS       Sostported FAID LoveS     RAID 5, RAID 6, RAID 10*, and RAID TP (taburdeous failures of 3 SSD)       Number of LUNS     SimutDodope. Smart/Funditation. Smart/Genpression. Smart/Weiting for AdS, SmartToler, SmartCacke, SimutSuoSu, Smart/HubitZieton, SmartGeneve, NaperAlectione, HyperEnder, Hype	Front-End Port Types	8/16/32/64 Gbps FC/FC-NVMe, 10/25/40/100 GbE, 25/100 Gbps NVMe over RoCE/NFS over RDMA		
Modules per Controller Enclosure     Image: Second Secon	Back-End Port Types	SAS 3.0/100 Gb RDMA		
Ports per Controller Enclosure   G600   6600     Maximum Number of SSD:   1.92 TB/3.84 TB/7.68 TB/30.72 TB palm-sized NVMe SSD. 960 G8/1.92 TB/3.84 TB/7.68 TB SAS SSD     SSD:   1.92 TB/3.84 TB/7.68 TB/15.35 TB/30.72 TB palm-sized NVMe SSD. 960 G8/1.92 TB/3.84 TB/7.68 TB SAS SSD     SUB Supported   SOftware Specifications     Software Specifications   0.00 GB/1.6 TB SCM     Number of LUNs   SmartDedupe, SmartVirtualization, SmartCompression, SmartMigration, SmartTable, SmartTCohe, SmartVirtualization, SmartCohe, SmartVirtualization, SmartMigration for NAS, SmartMobility for Object, SmartMore, HyperDetect for SAN*, Hyperlink, CloudVirtuA, CloudBackup-     Value-Added Features   Software     Power Supply   Controller enclosure/Smart SAS SSD enclosure: 100 V-240 V AC:10%, 192 V-288 V DC     Controller enclosure/Smart SAS SSD enclosure: 200 V-240 V AC:10%, 192 V-288 V DC     Dimensions (H X W x D)   Software SSD enclosure: 50 kg   System bay: 5 700 kg     Weight (Incl. Disk Units)   Controller enclosure: 50 kg   System bay: 5 700 kg     Operating Tompenture   -60 m to 3000 m abitude: The max. temperature tires to 35°C (bay) of 40°C (enclosure)		28		
International backborn Deck   SSDs 1.92 TB/J.84 TB/J.5.86 TB/J.5.36 TB/30.72 TB palm-sized NVMe SSD, 960 GB/L 92 TB/J.84 TB/J.68 TB SAS SSD   SCM Supported 800 GB/L 5 TB SCM*   Software Specifications 800 GB/L 5 TB SCM*   Number of LUNS 65.536   Number of LUNS 65.536   Value-Added Features SmartDedupe, SmartVirtualization, SmartGorpression, SmartTMipgration, SmartTMip, SmartQo5, SmartTer*, SmartCache, SmartQue, SmartVirtualization, SmartMoHtIP (for NAS, SmartMoHtIP (for NAS, SmartTer*, SmartCache, SmartQue), SmartQue, SmartQue, SmartQue, HyperGene, HyperMetro, HyperMetro, HyperMetro, HyperGDP, HyperLock, HyperEncryption, HyperDetect*, HyperSnap, HyperGepication, HyperClone, HyperMetro, HyperMetro, HyperMetro, HyperMetro, HyperGDP, HyperLock, HyperEncryption, HyperDetect*, HyperSnap, HyperGepication, HyperClone, HyperGDP, HyperLock, HyperEncryption, HyperDetect*, HyperSnap, HyperGepication, SAS SSD enclosure: 100 V-240 V AC110%, 192 V-288 V DC   Controller enclosure/Smart SAS SSD enclosure: 100 V-240 V AC110%, 192 V-288 V DC   Dimensions (H x W x D) Sast SSD enclosure: 100 V-240 V AC110%, 192 V-288 V DC   Weight (Incl. Disk Units) Controller enclosure: 50 bg Smart VMMe SSD enclosure: 86.1 mm x 447 mm x 520 mm Max. bay dimensions: 86.1 mm x 447 mm x 520 mm   Weight (Incl. Disk Units) Controller enclosure: 50 bg Smart SAS SSD enclosure: 50 bg Smart SAS SSD enclosure: 50 bg System bay: 5700 bg   Operating Temperature -60 m to +1800 m altitude: STC to 35°C (bay) or 40°C (enclosure)   Operating Temperature -60 m to +1800 m altit		96		
SCM Supported   192 TB/3.84 TB/7.68 TB/15.36 TB/30.72 TB paim-sized NVMe SSD 900 GB/1.5 TB SCM*     SCM Supported RAND Levels   RAID 5, RAID 6, RAID 10*, and RAD.TP (tolerating simultaneous failures of 3 SSDs)     Number of LUNs   65.336     Value Added Features   SmartDedupe, SmartVirtualization, SmartChingtonion, NuperKeplication, HyperCone, HyperKeplication, HyperChingtonion, SaSSSD enclosure: 350 HyperChingtonion, SaSSSSD enclosure: 350 HyperC	Maximum Number of SSDs	6400	6400	
Software Specifications   Supported RAID Levels RAID 5, RAID 6, RAID 10*, and RAID-TP (tolerating simultaneous failures of 3 SSD)   Number of LUNs 65,336   Value-Added Features SimartDedupe, SmartVirtualization, SmartCompression, SmartVing staton, SmartToholpitty for NAS, SmartMobility f	SSDs	1.92 TB/3.84 TB/7.68 TB/15.36 TB/30.72 TB palm-sized NVMe SSD, 960 GB/1.92 TB/3.84 TB/7.68 TB SAS SSD		
Supported RAID Levels     RAID 5, RAID 6, RAID 10*, and RAID-TP (tolerating simultaneous failures of 3 SSDs)       Number of LUNs     65.536       Value-Added Features     SmartDedupe, SmartVirtualization, SmartCompression, SmartMigration, SmartThin, SmartQoS, SmartTier*, SmartCache, SmartVirtualization, HyperClone, HyperMetro, HyperMetro-Inner, HyperCDP, HyperCopP, HyperFortex*, HyperDetect*, HyperCopP, HyperCoPP	SCM Supported	800 GB/1.6 TB SCM*		
Number of LUNs   65,536     Value-Added Features   SmartDedupe, SmartVirtualization, SmartCompression, SmartMigration, SmartTobility for NAS, SmartMobility for NAS, SmartMoute, Hyperforzyption, HyperDetect*, HyperForzyption, HyperDetect*, HyperForzyptink, CloudVALAN, CloudBackup*     Storage Management Software   DeviceManager, UltraPath, DME IQ     Power Supply   SAS SSD enclosure: 100 V-240 V AC±10%, 192 V-288 V DC     Controller enclosure/Smart SAS SSD enclosure: 81 mm x 447 mm x 865 mm   SAS SSD enclosure: 86.1 mm x 447 mm x 420 mm x 420 mm     Dimensions (H x W x D)   Controller enclosure: 59 kg   System bay: 5700 kg   Disk bay: 5600 kg   System bay: 5700 kg   System bay: 5700 kg   System bay: 5700 kg   System bay: 5700 kg   Sint SAS SSD enclosure: 530 kg <td colspan="3">Software Specifications</td>	Software Specifications			
SmartDedupe, SmartVirtualization, SmartCompression, SmartMigration, SmartTMip, SmartQoS, SmartTlar*, SmartAche, SmartMubiti/Fenant, SmartMubiti/Fenant, StartMubiti/Fenant, StartFenant, Fenantici/Fenant	Supported RAID Levels	RAID 5, RAID 6, RAID 10*, and RAID-TP (tolerating simultaneous failures of 3 SSDs)		
Value-Added Features   SmartQuota, SmartMulti-Tenant, SmartMigration for NAS, SmartMobility for NAS, SmartMobility for Object, SmartMove, HyperSnap, HyperGore, HyperClone, HyperClone, HyperCore, Hyp	Number of LUNs	65,536		
Physical Specifications     Power Supply   SAS SSD enclosure: 100 V-240 V AC±10%, 192 V-288 V DC Controller enclosure/Smart SAS SSD enclosure/Smart NVMe SSD enclosure: 200 V-240 V AC±10%, 192 V-288 V DC     Dimensions (H x W x D)   Controller enclosure: 175 mm x 447 mm x 865 mm SAS SSD enclosure: 86.1 mm x 447 mm x 400 mm Smart SAS SSD enclosure: 86.1 mm x 447 mm x 520 mm Smart SAS SSD enclosure: 86.1 mm x 447 mm x 620 mm Max. bay dimensions: 2000 mm x 407 mm x 620 mm Max. bay dimensions: 2000 mm x 407 mm x 620 mm     Weight (incl. Disk Units)   Controller enclosure: 5 90 kg Smart SAS SSD enclosure: 5 0 kg Smart SAS SSD enclosure: 5 20 kg Disk bay: 5 600 kg     Operating Temperature   -60 m to +1800 m altitude: 5°C to 35°C (bay) or 40°C (enclosure) 1800 m to 3000 m altitude: The max. temperature threshold decreases by 1°C for every altitude increase of 220 m	Value-Added Features	SmartQuota, SmartMulti-Tenant, SmartMigration for NAS, SmartMobility for NAS, SmartMobility for Object, SmartMove, HyperSnap, HyperReplication, HyperClone, HyperMetro, HyperMetro-Inner, HyperCDP, HyperLock, HyperEncryption, HyperDetect*,		
Power Supply   SA5 SSD enclosure: 100 V-240 V AC±10%, 192 V-288 V DC Controller enclosure/Smart SA5 SSD enclosure/Smart NVMe SSD enclosure: 200 V-240 V AC±10%, 192 V-288 V DC     Dimensions (H x W x D)   Controller enclosure: 175 mm x 447 mm x 865 mm SA5 SSD enclosure: 86.1 mm x 447 mm x 410 mm Smart SA5 SSD enclosure: 86.1 mm x 447 mm x 520 mm Smart SA5 SSD enclosure: 86.1 mm x 447 mm x 620 mm Max. bay dimensions: 2000 mm x 600 mm x 1200 mm     Weight (Incl. Disk Units)   Controller enclosure: 50 kg Smart SA5 SSD enclosure: 50 kg Smart NVMe SSD enclosure: 50 kg Smart SA5 SSD enclosure: 50 kg Smart SA5 SSD enclosure: 50 kg Smart NVMe SSD enclosure: 50 kg Smart SA5 SSD enclosure: 50 kg Smart NVMe SSD enclosure: 50 kg Smart SA5 SSD enclosure: 50 kg SMB SMB SMB SMB SMB SMB SMB SMB SMB SMB	Storage Management Software	DeviceManager, UltraPath, DME IQ		
Power Supply   Controller enclosure/Smart SAS SSD enclosure/Smart NVMe SSD enclosure: 200 V–240 V AC±10%, 192 V–288 V DC     Dimensions (H x W x D)   Controller enclosure: 175 mm x 447 mm x 865 mm SAS SSD enclosure: 86.1 mm x 447 mm x 410 mm Smart SAS SSD enclosure: 86.1 mm x 447 mm x 520 mm Smart NVMe SSD enclosure: 86.1 mm x 447 mm x 620 mm Max. bay dimensions: 2000 mm x 600 mm x 1200 mm     Weight (Incl. Disk Units)   Controller enclosure: ≤ 90 kg Smart SAS SSD enclosure: ≤ 30 kg Smart NVMe SSD enclosure: ≤ 35 kg   System bay: ≤ 700 kg Disk bay: ≤ 600 kg     Operating Temperature   -60 m to +1800 m altitude: 5°C to 35°C (bay) or 40°C (enclosure) 1800 m to 3000 m altitude: The max. temperature threshold decreases by 1°C for every altitude increase of 220 m	Physical Specifications			
Dimensions (H x W x D)SAS SSD enclosure: 86.1 mm x 447 mm x 410 mm Smart SAS SSD enclosure: 86.1 mm x 447 mm x 520 mm Smart NVMe SSD enclosure: 86.1 mm x 447 mm x 620 mm Max. bay dimensions: 2000 mm x 1200 mmWeight (Incl. Disk Units)Controller enclosure: 90 kg SAS SSD enclosure: 90 kg Smart SAS SSD enclosure: 420 kg Disk bay: 4600 kgOperating Temperature-60 m to +1800 m altitude: 5°C to 35°C (bay) or 40°C (enclosure) 1800 m to 3000 m altitude: The max. temperature threshold decreases by 1°C for every altitude increase of 220 m	Power Supply			
Weight (Incl. Disk Units)   SAS SSD enclosure: ≤ 20 kg Smart SAS SSD enclosure: ≤ 30 kg Smart NVMe SSD enclosure: ≤ 30 kg   System bay: ≤ 700 kg     Operating Temperature   -60 m to +1800 m altitude: 5°C to 35°C (bay) or 40°C (enclosure)   1800 m to 3000 m altitude: The max. temperature threshold decreases by 1°C for every altitude increase of 220 m	Dimensions (H x W x D)	SAS SSD enclosure: 86.1 mm x 447 mm x 410 mm Smart SAS SSD enclosure: 86.1 mm x 447 mm x 520 mm Smart NVMe SSD enclosure: 86.1 mm x 447 mm x 620 mm		
Operating Temperature   1800 m to 3000 m altitude: The max. temperature threshold decreases by 1°C for every altitude increase of 220 m	Weight (Incl. Disk Units)	SAS SSD enclosure: ≤ 20 kg Smart SAS SSD enclosure: ≤ 30 kg		
Operating Humidity 10% to 90% RH	Operating Temperature			
	Operating Humidity	10% to 90% RH		

To learn more about Huawei storage, please contact your local Huawei office or visit the Huawei Enterprise website: https://e.huawei.com.



Huawei IT

Copyright © Huawei Technologies Co., Ltd. 2024. All rights reserved. No part of this document may be reproduced or transmitted in any form or by any means without the prior written consent of Huawei Technologies Co., Ltd.

#### Trademarks and Permissions



HUAWEI, and Mudemarks or registered trademarks of Huawei Technologies Co., Ltd. trademarks, product, service and company names mentioned are the property of their respective holders.

#### Disclaimer

The content of this manual is provided "as is". Except as required by applicable laws, no warranties of any kind, either express or implied, including but not limited to, the implied warranties of merchantability and fitness for a particular purpose, are made in relation to the accuracy, reliability or contents of this manual. To the maximum extent permitted by applicable law, in no case shall Huawei Technologies Co., Ltd be liable for any special,

incidental, indirect, or consequential damages, or lost profits, business, revenue, data, goodwill or anticipated savings arising out of, or in connection with, the use of this manual.

HUAWEI TECHNOLOGIES CO., LTD. Bantian Longgang District Shenzhen 518129, P.R. China Tel: +86-755-28780808

🛉 in У You Tube

www.huawei.com